

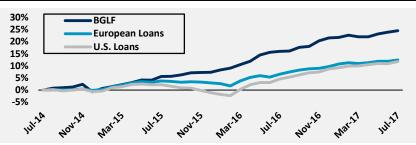
Blackstone / GSO Loan Financing Limited ("BGLF")

Objective

- BGLF's (the "Company") investment objective is to provide shareholders with stable and growing income returns, and to grow the capital value of its investment portfolio by exposure predominantly to European and US floating rate senior secured loans, both directly and indirectly. The Company achieves its investment objective solely through its investment in Blackstone / GSO Corporate Funding ("BGCF")¹, which is an investor in global floating rate senior secured loans.
- BGCF funds its investment in European and US loans using a variety of funding sources, including equity capital, its 3-year syndicated financing facility, notes issued to the Company, and non-recourse leverage obtained from retaining Income Notes in collateralised loan obligations ("CLOs") that BGCF has established.

Total Return

Total Returns ^{2, 3}	Jul-17	YTD	LTM	Ann. Since Inception	Cum. Since Inception
BGLF Euro NAV	0.44%	2.42%	7.32%	7.53%	24.54%
European Loans	0.48%	2.55%	5.45%	3.97%	12.49%
U.S. Loans	0.78%	2.76%	6.83%	3.74%	11.74%



Monthly Commentary

- The Company's total return for July was 0.44%, including total net portfolio income of 0.92% and net portfolio movements of -0.48%.
- The absence of volatility paved the way for strong gains across risk assets in the month of July, with virtually all sectors within credit posting gains across the board. A quiet macro calendar, strong and steady expectations heading into Q2 earnings and record low rates volatility, provided ideal conditions for a rally. U.S. loans returned 0.78% while European loans returned 0.48%.¹⁰
- Loan issuance continued to be robust in July with €12.5 billion issued for the month in Europe and \$39.4 billion issued in the U.S. This brought year-to-date issuance to €71.2 billion in Europe (already ahead of the full year for 2016) and \$413.1 billion in the U.S. Refinancing and dividend recapitalisation accounted for 60% and 50% in Europe and the U.S., respectively, year-to-date.¹¹
- Like June 2017, CLO new issuance volume was flat in Europe at €1.6 billion across 4 transactions. U.S. CLO Issuance slowed, with \$8.4 billion across 14 transactions half of June's tally. Year-to-date volumes globally through July stand at €10.0 billion / 25 CLOs in Europe and \$60.8 billion / 107 CLOs in the U.S.¹¹
- Refinancing / reset activity in the CLO market mirrored new issuance activity, remaining steady in Europe but slowing in the U.S. July brought €3.2 billion of European CLO tranches (€3.1 billion last month) and \$10.6 billion of US CLO tranches (down from \$19.6 billion last month).¹¹
- Weighted average spreads continue to tighten; as a result newer issue CLOs are better placed to deal with this given the better liability matching between the Income Notes and underlying loans. A number of more seasoned CLOs have continued to refinance liabilities where possible.
- Orwell Park CLO ("Orwell Park"), was refinanced on the 31st July with a reduction in the AAA spread of 52bp. The WAL will be extended by 15 months.

For footnotes, please see page 3. Your attention is drawn to the disclaimer (Important Disclosure Information) on the final page of this document. Past performance is not necessarily indicative of future results, and there can be no assurance that BGLF will achieve comparable results, will meet its target returns, achieve its investment objectives or be able to implement its investment strategy.

Key Facts

5					
Ticker LN:	BGLF	BGLP			
Share Price: ⁵	€1.0100	£0.9050			
NAV per share: ⁴	€0.9726	£0.8715			
Premium/Discount:	3.85%	3.85%			
Dividend Yield: 6	9.90%	9.90%			
Monthly NAV Return:	+0.44%*				
Monthly NAV Change:	-2.07%*				
Latest Quarterly Div:	€0.025				
Net Assets:	€39	3.6m			
Market Capitalisation: ⁵	€408.7m				
Shares Outstanding:	404	.7m			
Inception Date:	23/	7/14			

*+0.44% pre and -2.07% post Q2 2017 dividend

BGCF Portfolio

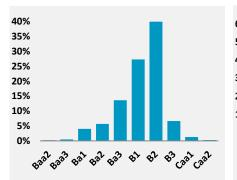
€629.3m
€757.4m
45.6%
46.3%
7.6%
0.5%

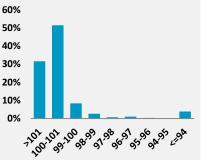
Blackstone / GSO Loan Financing Limited

BGCF Look Through Summary ⁹

	Total	BGCF Directly Held Loans	BGCF Indirect Loans
Number of Issuers:	589	146	584
Senior Secured Loans/Notes:	99.5%	99.1%	99.6%
Floating Rate:	99.5%	98.9%	99.6%
Weighted Average Asset Spread (including impact of floors):	4.2%	3.8%	4.3%
Weighted Average Loan MTM:	100.0%	100.2%	100.0%
Average Cost of Liabilities:		0.7% undrawn / 1.6% drawn	2.0%

Moody's Rating Distribution and Asset MTM Bands^{8,9}





Top 5 Industries and Countries ^{8,9}

Healthcare & Pharma	13.3%	United States of America	40.3%
Services Business	8.3%	France	12.3%
Hotels, Gaming & Leisure	7.9%	United Kingdom	10.9%
High Tech Industries	7.6%	Germany	9.4%
Construction & Building	7.1%	Netherlands	7.2%

Other Information:

BGLF does not pay any management or performance fees. The Adviser earns a management and performance fee on CLOs it manages in which BGCF invests. CLO management fees are typically 0.5% per annum on the CLO assets. The Adviser rebates 20% of the CLO management fees it receives to BGCF, pro-rata to CLO Income Notes in which BGCF invests directly or indirectly. Capitalised terms used but not defined herein have the meanings assigned to them in the Company's Prospectus dated 31 March 2016.

Contacts:

Company Secretary:

BNP Paribas Securities Services S.C.A., Jersey Branch Liberté House 19-23 La Motte Street St Helier Jersey JE2 4SY

Adviser:

Blackstone / GSO Debt Funds Management Europe Limited						
Alex Leonard	+353 1 436 0113					
David Cunningham	+353 1 436 0122					
Robert Zable	+1 212 503 6980					
Jane Lee	+1 212 503 2151					

www.blackstone.com/bglf

Historical Performance ^{2, 10}

2017	Jan	Feb	Mar	Apr	May	Jun	Jul	Aug	Sep	Oct	Nov	Dec	YTD
BGLF	0.14%	0.76%	-0.53%	0.02%	0.95%	0.63%	0.44%						2.42%
European Loans	1.00%	0.46%	-0.29%	0.29%	0.52%	0.06%	0.48%						2.55%
U.S. Loans	0.53%	0.59%	0.08%	0.44%	0.38%	-0.06%	0.78%						2.76%
2016	Jan	Feb	Mar	Apr	May	Jun	Jul	Aug	Sep	Oct	Nov	Dec	YTD
BGLF	0.95%	0.67%	1.32%	1.28%	2.31%	0.98%	0.34%	0.13%	1.28%	0.37%	1.96%	0.97%	13.28%
European Loans	-0.32%	-0.93%	2.06%	1.35%	0.74%	-0.60%	1.16%	0.88%	0.74%	0.50%	0.18%	0.63%	6.52%
U.S. Loans	-0.73%	-0.56%	2.64%	1.90%	0.91%	0.03%	1.41%	0.79%	0.87%	0.77%	0.32%	1.15%	9.88%
2015	Jan	Feb	Mar	Apr	May	Jun	Jul	Aug	Sep	Oct	Nov	Dec	YTD
BGLF	1.36%	0.82%	0.76%	0.86%	1.05%	-0.07%	1.42%	0.09%	0.57%	0.83%	0.07%	0.07%	8.11%
European Loans	0.42%	1.06%	0.73%	0.88%	0.50%	-0.23%	0.50%	-0.17%	-0.33%	0.18%	-0.11%	-0.32%	3.14%
U.S. Loans	0.26%	1.41%	0.39%	0.90%	0.20%	-0.31%	0.09%	-0.65%	-0.67%	-0.14%	-0.89%	-0.95%	-0.38%

For footnotes, please see page 3. Your attention is drawn to the disclaimer (Important Disclosure Information) on the final page of this document. Past performance is not necessarily indicative of future results, and there can be no assurance that BGLF will achieve comparable results, will meet its target returns, achieve its investment objectives or be able to implement its investment strategy.

Top 10 Holdings ^{8, 9}

0
1.3%
1.2%
l 1.2%
1.2%
1.1%
1.1%
1.1%
1.1%
1.0%
0.9%

Blackstone / GSO Loan Financing Limited

2014	Jan	Feb	Mar	Apr	May	Jun	Jul	Aug	Sep	Oct	Nov	Dec	YTD
BGLF								0.78%	0.21%	0.26%	1.12%	-3.05%	-0.73%
European Loans								0.13%	-0.07%	0.03%	0.37%	-0.61%	-0.16%
U.S. Loans								0.23%	-0.52%	0.29%	0.46%	-1.10%	-0.65%

BGCF Retained CLO Income Note Investments ⁹

	Closing Date	Currency	Deal Size	Equity Tranche	BGCF/US MOA Position	Distributions Through Last Payment Date		
					(% of Tranche)	Ann.	Cum.	
Phoenix Park	Jul 14	EUR	€413m	€45.3m	51.4%	17.1%	51.6%	
Sorrento Park	Oct 14	EUR	€517m	€57.0m	51.8%	18.3%	47.2%	
Castle Park	Dec 14	EUR	€415m	€46.0m	100.0%	16.3%	42.1%	
Dorchester Park	Feb 15	USD	\$509m	€40.3m	60.9%	18.2%	43.7%	
Dartry Park	Mar 15	EUR	€411m	€44.6m	51.1%	15.9%	37.6%	
Orwell Park	Jun 15	EUR	€415m	€47.5m	51.0%	16.8%	35.6%	
Tymon Park	Dec 15	EUR	€414m	€44.5m	51.0%	16.0%	25.5%	
Elm Park	May 16	EUR	€558m	€56.9m	82.4%	15.1%	17.3%	
Griffith Park	Sep 16	EUR	€454m	€48.7m	59.5%	12.0%	10.3%	
Clarinda Park	Nov 16	EUR	€415m	€45.1m	51.2%	12.8%	6.4%	
Grippen Park	Mar 17	USD	\$611m	\$59.4m	60.0% ¹²	n/a	n/a	
Palmerston Park	Apr 17	EUR	€415m	€45.0m	62.2%	n/a	n/a	
Thayer Park	May 17	USD	\$514m	\$54.6m	54.6% ¹²	n/a	n/a	
Catskill Park	May 17	USD	\$1,028m	\$108.5m	60.0% ¹²	n/a	n/a	
Clontarf Park	Jul 17	EUR	€414m	€43.3m	69.2%	n/a	n/a	

Footnotes:

1. Blackstone / GSO Corporate Funding DAC ("BGCF") was incorporated in Ireland on 16 April 2014.

 Past performance is not necessarily indicative of future results, and there can be no assurance that BGLF will achieve comparable results, will meet its target returns, achieve its investment objectives or be able to implement its investment strategy. Please refer to the "Important Disclosure Information" section of this document for important information, including information about performance results.

3. YTD and Monthly performance are non-annualised. Dividends are assumed to be reinvested at the NAV.

Source: Bloomberg, as at 31 July 2017

6. The 12 month Dividend Yield is based on last four quarterly dividends declared. Share price data is as at the end of the respective month. The target dividend should not be taken as an indication of the Company's expected future performance or results. The target dividend is a target only and there is no guarantee that it can or will be achieved and should not be seen as an indication of the Company's expected or actual return. Target returns are hypothetical and are neither guarantees nor predictions or projections of future performance. Actual events and conditions may differ materially from the assumptions used to establish the target dividend.

7. BGCF's directly held CLO Retained CLO Income Note Investments and investments in Blackstone / GSO US Corporate Funding, Ltd., the U.S. Majority Owned Affiliate ("U.S. MOA")

8. Portfolio data by Issuer, Industry, Country, Rating and Loan Price Bands are presented using the gross par amount of assets held directly and indirectly by BGCF. Indirect asset holdings are held within CLOs BGCF has invested in. The total par amount of all assets held within each CLO are included on a fully consolidated basis and added to those assets held directly by BGCF. Data calculated by GSO.

9. Portfolio holdings, Rating, Country, Industry and Loan Price Band distributions are subject to change and are not recommendations to buy or sell any security. Weighted Average Asset Spread and Weighted Average Loan MTM mean, for the Directly Held Loan Portfolio, the weighted average asset margin and mid market valuation at the relevant month end and for Indirect Loans / CLO Portfolio, the look-through Weighted Average Asset Spread and Weighted Average Loan Price at the relevant month end. Directly Held Loan Portfolio holdings are reported on a trade date basis and liabilities will only be drawn on the relevant loan settlement date. CLO Note and CLO warehouse investments are excluded from all figures. Data calculated by GSO.

10. Credit Suisse: Leveraged Loan Index, Western European Leveraged Loan Index (hedged to EUR), as of 31 July 2017.

11. S&P /LCD, as of 8 August 2017.

12. Position as a percent of tranche represents the percentage ownership of the U.S. MOA, of which BGCF is invested.

As calculated by BGLF's Administrator in accordance with the provisions of the BGLF Prospectus. Per share data based on final number of shares in the period. BGLP NAV per share is converted at the exchange rate of €1:£0.8961 as at 31 July 2017.

Blackstone / GSO Loan Financing Limited

IMPORTANT DISCLOSURE INFORMATION

Any reference herein to future returns or distributions is a target and not a forecast and there can be no guarantee or assurance that it will be achieved.

This document has been issued by Blackstone / GSO Loan Financing Limited (the "**Company**"), and should not be taken as an inducement to engage in any investment activity and is for the purpose of providing information about the Company. This document does not constitute or form part of, and should not be construed as, any offer for sale or subscription of, or solicitation of any offer to buy or subscribe for, any share in the Company or securities in any other entity, in any jurisdiction, including the United States, Canada, Japan or South Africa nor shall it, or any part of it, or the fact of its distribution, form the basis of, or be relied on in connection with, any contract or investment decision whatsoever, in any jurisdiction.

This document, and the information contained therein, is not for viewing, release, distribution or publication in or into the United States, Canada, Japan, South Africa or any other jurisdiction where applicable laws prohibit its release, distribution or publication, and will not be made available to any national, resident or citizen of the United States, Canada, Japan or South Africa. The distribution of this document in other jurisdictions may be restricted by law and persons into whose possession this document comes must inform themselves about, and observe, any such restrictions. Any failure to comply with the restrictions may constitute a violation of the federal securities law of the United States and the laws of other jurisdictions.

The shares issued and to be issued by the Company (the "Shares") have not been and will not be registered under the US Securities Act of 1933, as amended (the "Securities Act"), or with any securities regulatory authority of any state or other jurisdiction of the United States. The Shares may not be offered, sold, resold, pledged, delivered, distributed or otherwise transferred, directly or indirectly, into or within the United States, or to, or for the account or benefit of, US persons (as defined in Regulation S under the Securities Act). No public offering of the Shares is being made in the United States.

The Company has not been and will not be registered under the US Investment Company Act of 1940, as amended (the "**Investment Company Act**") and, as such, holders of the Shares will not be entitled to the benefits of the Investment Company Act. No offer, sale, resale, pledge, delivery, distribution or transfer of the Shares may be made except under circumstances that will not result in the Company being required to register as an investment company under the Investment Company Act. Neither the U.S. Securities and Exchange Commission (the "SEC") nor any state securities commission has approved or disapproved of the Shares or passed upon or endorsed the merits of the offering of the Shares or the adequacy or accuracy of the Prospectus. Any representation to the contrary is a criminal offence in the United States. In addition, the Shares are subject to restrictions on transferability and resale in certain jurisdictions and may not be transferred or resold except as permitted under applicable securities laws and regulations. Investors may be required to bear the financial risks of their investment in the Shares for an indefinite period of time. Any failure to comply with these restrictions may constitute a violation of the securities laws of any such jurisdictions.

This document is directed only at: (i) persons having professional experience in matters relating to investments who fall within the definition of "investment professionals" in Article 19(5) of the Financial Services and Markets Act 2000 (Financial Promotion) Order 2005; or (ii) high net worth bodies corporate, unincorporated associations and partnerships and trustees of high value trusts as described in Article 49(2) of the Financial Services and Markets Act 2000 (Financial Promotion) Order 2005; and persons who receive this document who do not fall within (i) or (ii) above should not rely on or act upon this document.

No liability whatsoever (whether in negligence or otherwise) arising directly or indirectly from the use of this document is accepted and no representation, warranty or undertaking, express or implied, is or will be made by the Company, or any of their respective directors, officers, employees, advisers, representatives or other agents ("Agents") for any information or any of the opinions contained herein or for any errors, omissions or misstatements. None of the Agents makes or has been authorised to make any representation or warranties (express or implied) in relation to the Company or as to the truth, accuracy or completeness of this document, or any other written or oral statement provided. In particular, no representation or warranty is given as to the chevement or reasonableness of, and no reliance should be placed on any projections, targets, estimates or forecasts contained in this document and nothing in this document is or should be relied on as a promise or representation as to the future.

Although the portfolio reflected in this document (the "**Portfolio**") is consistent with the investment strategy of the Company, there is no guarantee that the portfolio acquired will be identical to the make-up of the Portfolio. Moreover, the future investments to be made by the Company may differ substantially from the investments included in the Portfolio. Therefore, the Portfolio parameters, industry concentration, rating concentration, spread distribution and other factors related to the Portfolio could all be materially different than those of the future portfolio acquired by the Company.

Any forecasts and estimates contained herein are based upon certain assumptions that the Company considers reasonable. Forecasts and estimates are necessarily speculative in nature, and it can be expected that some or all of the assumptions underlying the forecasts and estimates will not materialize and/or that actual events and consequences thereof will vary significantly from the assumptions upon which forecasts and estimates contained herein have been based. The inclusion of forecasts and estimates herein should not be regarded as a representation or guarantee regarding the reliability, accuracy or completeness of the information contained herein, the Company is under no obligation to update or keep current such information. Unless otherwise indicated, the information provided herein is based on matters as they exist as of the date of preparation and not as of any future date. Recipients of this document are encouraged to contact the Company's representatives to discuss the procedures and methodologies used to make the forecasts and estimates and other information provided herein.

All investments are subject to risk, including the loss of the principal amount invested. Past performance is not necessarily indicative of future results, and there can be no assurance that BGLF will achieve comparable results, will meet its target returns, achieve its investment objectives or be able to implement its investment strategy. All investments to be held by the Company involve a substantial degree of risk, including the risk of total loss. The value of shares and the income from them is not guaranteed and can fall as well as rise due to stock market and currency movements. When you sell your investment you may get back less than you originally invested. You should always seek expert legal, financial, tax and other professional advice before making any investment decision.

Blackstone / GSO Loan Financing Limited is a self-managed Jersey registered alternative investment fund, and is regulated by the Jersey Financial Services Commission.

Copyright © 2017, S&P Capital IQ (and its affiliates, as applicable). This may contain information obtained from third parties, including ratings from credit ratings agencies such as Standard & Poor's. Reproduction and distribution of third party content in any form is prohibited except with the prior written permission of the related third party. Third party content providers do not guarantee the accuracy, completeness, timeliness or availability of any information, including ratings, and are not responsible for any errors or omissions (negligent or otherwise), regardless of the cause, or for the results obtained from the use of such content. THIRD PARTY CONTENT PROVIDERS GIVE NO EXPRESS OR IMPLIED WARRANTIES, INCLUDING, BUT NOT LIMITED TO, ANY WARRANTIES OF MERCHANTABILITY OR FITNESS FOR A PARTICULAR PURPOSE OR USE. THIRD PARTY CONTENT PROVIDERS SHALL NOT BE LIABLE FOR ANY DIRECT, INCIDENTAL, EXEMPLARY, COMPENSATORY, PUNITIVE, SPECIAL OR CONSEQUENTIAL DAMAGES, COSTS, EXPENSES, LEGAL FEES, OR LOSSES (INCLUDING LOST INCOME OR PROFITS AND OPPORTUNITY COSTS OR LOSSES COSTS BY NEGLIGENTS) IN CONNECTION WITH ANY USE OF THEIR CONTENT, INCLUDING RATINGS. Credit ratings are statements of opinions and are not statements of fact or recommendations to purchase, hold or sell securities. They do not address the suitability of securities or investment purposes, and should not be relied on as investment advice. To the extent that this document contains third party data or information (including, without limitation S&P Credit Ratings) (collectively "Content"), neither Blackstone nor the applicable third party content provider(s) ("Blackstone Parties") guarantee the accuracy, completeness, timeliness or availability of any Content, and are not responsible for any errors or omissions (negligent or otherwise), regardless of the cause, or for the results obtained from the access or use of such Content. In no event shall the Blackstone Parties' be liable for any damages, costs, expenses, legal fees or losses (including lost income